

FILL-X5 System Controller



- Programmable logic System Controller for filling applications with fluids (according to IEC 61131).
- Approval as a EC type Weighing Controller for non automatic scales class III, 5000e
- Options
 - Ethernet
 - Field bus-cards: Profibus DP, DeviceNet, Interbus-S
 - Serial Interfaces
 - Analogue inputs and outputs
 - Digital inputs and outputs
- Easy integration into automation structures
- Lance control with 3 selectable filling position modes

FILL-X5 is a System Controller for manual and automatic filling of drums and containers with fluids. Operator interface, the control of the filling process and additional control functions are combined in a single compact unit.

The device is designed for the handling of all current container and drums. It contains a powerful and reliable controller and a very easy to understand and comfortable operator interface.

Benefits

- Integrated direct control of valves and feeders
- Convenient material database
- Lance control in 3 positions
- · Material balancing and reporting

Various options for interfaces allow an optimal integration of Fill-X5 into all modern automation environments.

Communication via:

- Serial RS232/485
- Ethernet
- Interbus S
- DeviceNET
- Profibus DP

The design and the multifunctional stainless steel housing with a high class of protection (IP 65) allows the use as desktop, wall or panel mounted device. The large and full in contrast seven digit weight display (with the associated unit and the status symbols) guarantees good readability even under difficult conditions.

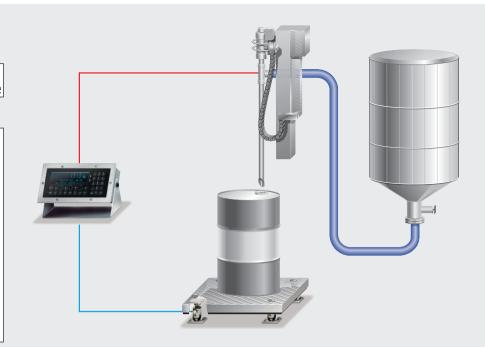
In addition to that 2 lines for text with 20 characters each are provided. Under those lines are function keys, which guide the operator through the application.

Via the alphanumeric keypad numbers and

text can be entered or edited. The standard controller has an interface for an external PC keyboard which allows the entry of data in a comfortable way.

Material Parameter

2002.11.31 13:47:32	
Name of material	Azucar - 200
Number of material	2345678901
Pre set point	20.0 kg
Overshoot	15.0 kg
Tolerance +	2.5 kg
Tolerance -	2.5 kg
Minimum flow	1 kg
Calming time	3s
Restart mode	3
Filling mode	top position
Start level tracking	1.5 kg



Operation

Fill-X5 is designed to allow the filling of drums with fluids on a scale. First, the material, the material name and number are recorded in the material database. The parameters are defined according to the proberties of the material and the chosen container. Those parameters are stored in an internal database. As a result the data are available at all times.

In addition to the filling parameter, such as – pre set point, overshoot, tolerance, min. flow, calming time and restart mode – the material parameters also include the parameters for lance control, such as the filling mode. These are the positioning of the lance and the weight for starting level tracking, at which the lance is removed to it's starting point.

In order to start the process the operator can select the material by entering the material name or number. With the help of a supervisory PLC the process can be started by remote control (communica-tion via field bus, digital input or serial line). The process is started after entry of the desired filling weight.

Fill-X5 checks before every start that the container is in the correct position. According to the adjustment the lance is moved to the correct position and the filling starts. After the filling a signal indicates that the process is finished.

The integrated PLC allows the control of the complete plant or is ideal for the realization of the procedures as a subsidiary electronic.

Lance control

The filling is realized by a motor controlled lance, which can be immersed into the fluid in the container. The lance provides three different positions to fill the material into the container

- 1) "Top": The lance fills the container from it's top position.
- "Normal": The lance loweres to a predefined position (for example under the bunghole of the drum).
- "under fluid level": In case of foaming material the lance stays under the fluid level. The lance is moved to the bottom of the drum and it is slowly lifted during the filling.

Examples

Fill Controller Start •Setup •ATest

4	F	i	1	1	mo.	1	e				†	
\$. Ţ	o	p :-		PO:	=	i	ŧ	i	on	\$	

E/A configuration

Function of the inputs

lance is up, lance is at the height of the bunghole, lance is down, start / restart, stop,

Function of the outputs

lance fast upwards, lance slowly upwards, lance fast downwards, AD converter error / tolerance alarm/no material flow, lance touch-down, Grobstromsignal, Feinstromsignal, Produktion aktiv

X5-PowerTools e. g. DisplayIt



Format 1:

Report of production	
Date	2002.11.31
Time	14:22:58
Name of product	Oel501
Number of product	12998
Nominal value	50.0 kg
Actual value	50.0 kg
Number of sequence	123
Error status	



Label (designed with the help of Layoutlt and NiceLabel

Express)

Format 2:

2002-11-30-11:06:59 #27 Gross: A <0687.5 kg>

I/O configuration

The configuration of the inputs and outputs is predefined.

Option card

4 slots for option cards are available. Slot 1-3 are for digital and serial interface cards. The FILL-X5 slot 1 is already equipped with a digital 8 inputs and 6 outputs card. Slot 4 is for Ethernet and fieldbus card.

High flexibility

The FILL-X5 provides high flexibility.

1. Free programmability

In case the customer asked for some adaptations of the FILL-X5 to the own process the free programming possibility does fulfill every requirement. The customer can modify the program himself or it can also be done by Sartorius

2. X5-PowerTools

X5-PowerTools are a collection of powerful PC programs. They are of great help in getting the most out of the X5 System Controller: FlashIt, DisplayIt, TranslateIt, LayoutIt, RecoverIt and AccessIt.


3. Housing 19"

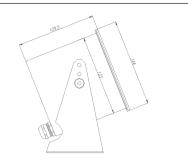
The FILL-X5 is also available in a 19" housing (FILL-X6).

Print out

Two different print outs are already included in the application as shown above) as predefined reports. The print outs can be adjusted to the needed requirements. There are two different possibilities:

- With the help of the programming tool PR 1750NT the predefined formats can be adjusted.
- 2. With the help of the program NiceLabel-Express (NLE) the printouts can be designed freely on a PC. The format can be saved on the PC and afterwards filled with the variables for the printout.





7-Digit plus status symbols text: 2 lines, 20 characters

Power supply

115–230 V_{AC} 50–60 Hz or 24 $V_{AC/DC}$ Max. 19 W / 25 VA

Housing

Stainless steel DIN 1.43 01 (B.S. 304) Ingress Protection: IP 65 eq. to (NEMA: 4X)

Order information

Type	Description	Order numbers					
PR 5610/50	FILL-X5 230 V	9405 156 10501					
PR 5610/51	FILL-X5 24 V _{AC/DC}	9405 156 10511					
PR 5610/52	FILL-X5 Ex-Zone 2/22 (230 V)	9405 156 10521					
PR 5610/53	FILL-X5 Ex-Zone 2/22 (24 V)	9405 156 10531					
Options							
PR 1713/05	RAM Memory Extension 1MB	9405 317 13051					
PR 1799/99	W&M Approval Labels (1 set)	9405 317 99991	add. S	W r	equ	ired	
PR 8901/81	Internal Alibi Memory (Licence)	9405 389 01811					
PR 8001/01	X-Family PowerTools	9405 380 01011					
PR 1713/31	Extended EW Commands	9405 317 13311					
PR 1792/20	AccessIt Licence	9405 317 92201					
PR 1713/91	Panel Mounting kit	9405 317 13911					
PR 1792/13	OPC Server Licence	9405 317 92131					
			SLOT	1	2	3	4
PR 1713/04	Serial interface card (RS 232/485)	9405 317 13041		0	0	0	
PR 1713/06	Analogue Output 0/4-20 mA	9405 317 13061	*	0	0	0	
PR 1713/07	1 Analogue Output/4 Analogue Input	9405 317 13071	*	0	0	0	
PR 1713/08	BCD 24 out, 1 in	9405 317 13081				0	
PR 1713/12	Digital 4 In-/4 Output, Opto/Opto Ouput: 31 V, 25 mA	9405 317 13121					
PR 1713/13	DIOS-Master (add. Software required)	9405 317 13131				0	
PR 1713/15	Digital 4 In-/4 Output, Opto/Relais Output: 31 V, 1A	9405 317 13151					
PR 1713/17	Digital 6 In-/8 Output, Opto/Opto Ouput: 31 V, 25m A	9405 317 13171		х			
PR 1721/11	Profibus-DP interface	9405 317 21111					0
PR 1721/12	Interbus-S interface	9405 317 21121					0
PR 1721/14	DeviceNet interface	9405 317 21141					0
PR 1713/14	Ethernet interface, 10 MBaud	9405 317 13141					0

o = optional, x = included in delivery

The documentation will be delivered on a CD, a paper version can be ordered separately.

Specifications subject to change without notice.
Printed in Germany.
n/sart • C
9498 756 10501
Version 10.2004

Interface

Bi-directional serial interface RS 232; user selectable protocols: Remote Display, Printer XON, Jbus, ModBus, Dust 3964R, XBPI

Accuracy

5000e class III acc. to EN 45 501; OIML R 76 min. verification interval 1.0 μ V/e; suitable for automatic weighing instruments

Linearity

< 0.007 %

Resolution

Max. 330,000 div. (internal) $\hat{=}$ 0.11 μ V/d Usable stepwidth 0.4 μ V/d

Load cell input

6- or 4-wire Load cell supply: 12 V Impedance: min. 75 Ohm, e.g. 8 load cells with 650 Ohm

Measuring principle

Ratiometric integrating A/D converter Conversion time: 50 ms Update: 100 ms to 2 s, adjustable in 100 ms steps 4-pole digital filter 0.1 to 5 Hz

Input signal range

Net range 2.4 mV to 36 mV Tare range: 0... 33.6 mV (for 100% maximum capacity)

Temperature influence

Live zero Tk_o: $< 0.1 \mu V / K$ RTI Span TK_{son}: < 0.006 %/10 K

Environmental conditions

Temperature range

Operation: -10° C to +40° C Storage: -40° C to +70° C

Electrical safety

According to IEC 1010-1

Vibration

According to IEC 68-2-6, Test Fc

Electrostatic discharge

According to IEC 1000-4-2 Level 3

Supply line

According to IEC 1000-4-4 Level 3

Electromagnetic fields

According to IEC 1000-4-3 Level 2

Radio interference

According to EN 55011

Sartorius Hamburg GmbH Meiendorfer Straße 205 22145 Hamburg, Germany Tel. +49.40.67960.303 Fax +49.40.67960.383 www.sartorius.com

^{*} max. 1 Analogue Output Card